

# Enduring Style. Exceptional Quality.

For the perfect addition to your home's façade, explore the Carriage Collection from C.H.I. Overhead Doors.

The dimension and texture of carriage house doors can evoke an old-world aesthetic or elevate modern home design.

Available in wood, steel, fiberglass, or Accents Woodtones, overlay doors deliver curb appeal, thermal performance, and dependable operation.



# Find Your Perfect Match

The classic appearance of carriage house doors available in a variety of materials and designs.



#### SHORELINE ACCENTS OVERLAY

These Accents Woodtones doors offer the classic appearance and texture of real wood overlays without the recurring maintenance.



#### **OVERLAY CARRIAGE HOUSE**

Featuring traditional designs and construction, these doors are available in steel, wood, and fiberglass.

See your door before you buy it! Scan the QR code or go to doorvisions.chiohd.comcom





www.dasma.com/thermal

#### **COMPLIANCE WITH THE DASMA** THERMAL PERFORMANCE PROGRAM

The DASMA Thermal Performance Verification (TPV) Program certifies and verifies the thermal performance ratings of sectional door products using third-party testing and inspection. The U-factor testing standard for garage doors, ANSI/DASMA 105, provides repeatable and reproducible results. U-factor tests an installed assembly to assign a value that accounts for section joints and perimeter seal.

Models in this program will be identified by this icon





# **SHORELINE ACCENTS OVERLAY**





#### **Model Chart**

Thermal Rating

	BEST	
Panel Style / Model Number³		
Overlay Carriage House	5602	
Overlay Material	Textured wood grain molded polyurethane face boards	
ection Construction	2.5in. Thick - 2-Sided Steel	
Section Material	Heavy Duty / 27 <sup>2</sup> Ga. Steel	
nsulation Type	Polyurethane	



U-F	actor .19 / R-17.54

0		
Personalizing Options		
Accents Woodtones <sup>1</sup>	•	
2-Tone Accents Woodtones <sup>4</sup>	•	
Windows	•	
Faux Windows	•	
Glass	•	
Warranty	Limited Warranty	

1 Refer to your local C.H.I. Dealer for exact woodtone match. 2 Lower steel gauge [ga.] number indicates stronger steel. 3 Model number indicates design and window style. 4 Overlay boards are always black for a 2-tone design.

### Section Detail

Deep textured wood grain molded polyurethane face boards are laminated to the Accents woodgrain embossed steel sections that are designed using full color digital imaging to create the look of real wood.



Picture left: Section detail design 34 shown in walnut accents woodtones.

### Personalizing Options For all options see page 14.

#### ACCENTS WOODTONES<sup>1</sup>



Walnut



Driftwood











Spade Wrought Iron

#### 2-TONE<sup>4</sup> ACCENTS WOODTONES<sup>1</sup>











Barcelona 1



Barcelona 2

Black / Dark Oak














WANT TO SEE MORE? Visit chiohd.com/shoreline




# STEEL OVERLAY CARRIAGE HOUSE



### Model Comparison Chart

Model Companson Chart			
	BETTER	BEST	
Panel Style / Model Number³			
Overlay Carriage House	5300	5600	
Overlay Material	XPS [Extruded Polystyrene] composite overlay face boards		
Section Construction	2.5in. Thick - 2-Sided Steel		
Section Material	Heavy Duty / 27 <sup>2</sup> Ga. Steel		
Insulation Type	Polystyrene	Polyurethane	
Thermal Rating	R-10.29	<b>U-Factor .19</b> / R-17.54	
Personalizing Optio	ns		
Colors <sup>1</sup>	•	•	
2-Tone Colors⁴	•	•	
Windows	•	•	
Faux Windows	•	•	
Glass	•	•	
Decorative Hardware	•	•	
Warranty⁵	Limited Lifetime Warranty	-	

 $<sup>{\</sup>it 1} \ {\it Refer} \ to \ your \ local \ C.H.l. \ Dealer \ for \ exact \ color \ match. \ {\it 2} \ Lower \ steel \ gauge \ [ga.] \ number \ indicates \ stronger \ steel. \ {\it 3} \ Model \ number \ indicates \ design \ and \ window \ style. \ {\it 4} \ Overlay \ boards \ are \ always \ white \ design \ and \ window \ style.$ for a 2-tone design. 5 Extreme heat and sun exposure on black overlay doors may cause accelerated degradation of the overlay door and is not recommended for extreme heat and sun areas. Such exposure will be excluded from the product warranty. For additional details, contact your local C.H.I. dealers



## Section Detail


XPS composite overlay face boards are laminated to wood-grained steel sections using high performance adhesives, then factory finished in one or two-toned options.

### Personalizing Options For all options see page 14.





# **WOOD OVERLAY CARRIAGE HOUSE**



### Model Comparison Chart

Woder Companson Chart				
,	BETTER	BEST		
Panel Style / Model	Number <sup>3</sup>			
Overlay Carriage House	5400	5700		
Overlay Material	Western Red Cedar or Fijian Mahogany			
Section Construction	2.5in. Thick - 2-Sided Steel			
Section Material	Heavy Duty / 27 <sup>2</sup> Ga. Steel			
Insulation Type	Polystyrene	Polyurethane		
Thermal Rating	R-10.78	<b>U-Factor .19</b> /R-18.03		
Personalizing Optio	ns			
Wood¹	•	•		
Windows	•	•		
Faux Windows	•	•		
Glass	•	•		
Decorative Hardware	•	•		
Warranty	Limited Lifetime Warranty	o		

<sup>1</sup> Refer to your local C.H.I. Dealer for exact woodtype match. 2 Lower steel gauge [ga.] number indicates stronger steel. 3 Model number indicates design and window style.

### Section Detail

Manufactured unfinished for field painting or staining, the wide tongue-and-groove, smooth wood overlay face boards are laminated to wood-grained steel sections with high performance adhesives.



# Personalizing Options For all options see page 14.

#### WOOD1



Mahogany

#### **DECORATIVE HARDWARE - PERMANENT**









Spade

Wrought Iron

Barcelona 1

Barcelona 2

#### FIELD FINISHING



Unfinished wood doors must be finished prior to installation to maintain warranty coverage.













WANT TO SEE MORE?

Visit chiohd.com/overlay-carriage-house



# FIBERGLASS OVERLAY CARRIAGE HOUSE




### Model Comparison Chart

Model Companson Chart			
	BETTER	BEST	
Panel Style / Model	Number <sup>3</sup>		
Overlay Carriage House	5500	5800	
Overlay Material	Fiberglass beadboard with XPS [Extruded Polystyrene] composite overlay face boards		
Section Construction	2.5in. Thick - 2-Sided Steel		
Section Material	Heavy Duty / 27 <sup>2</sup> Ga. Steel		
Insulation Type	Polystyrene	Polyurethane	
Thermal Rating	R-10.67	<b>U-Factor .19</b> / R-17.92	
Personalizing Optio	ns		
Colors <sup>1</sup>	•	•	
Windows	•	•	
Faux Windows	•	•	
Glass	•	•	
Decorative Hardware	•	•	
Warranty	Limited Lifetime Warranty	5	

<sup>1</sup> Refer to your local C.H.I. Dealer for exact color match. 2 Lower steel gauge [ga.] number indicates stronger steel.  ${\bf 3}$  Model number indicates design and window style.

### Section Detail

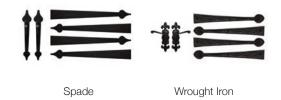
Impact-resistant fiberglass beadboard and XPS composite overlay face boards are laminated to wood-grained steel sections with high performance adhesives, then factory finished.




# Personalizing Options For all options see page 14.

# COLORS1 White Almond Sandstone Bronze

#### **DECORATIVE HARDWARE - PERMANENT**





Barcelona 1

Barcelona 2














WANT TO SEE MORE?

Visit chiohd.com/overlay-carriage-house

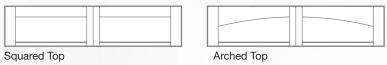


**Shoreline** shown in walnut accents woodtones with optional spade hardware.

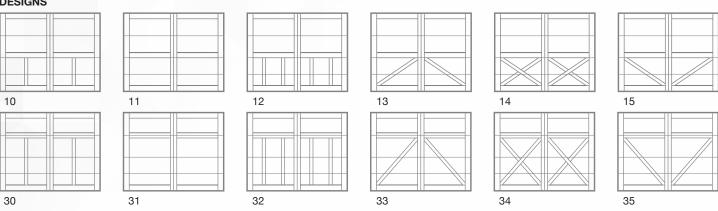
# PERSONALIZING OPTIONS

We offer a variety of personalizing options to help your home stand out in your neighborhood. After choosing your door's style and color, add glass, window designs, or hardware to dramatically change the overall look of your door and add to your home's appeal.

#### **TOP SECTION DESIGNS**




#### **DESIGNS**



#### Overlay Steel and Fiberglass COLORS<sup>1</sup>



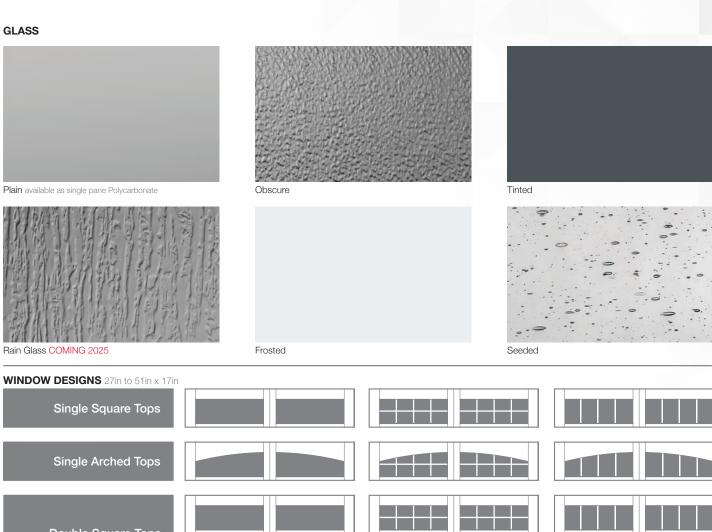
#### Overlay Steel 2-TONE COLORS<sup>2</sup>



#### Shoreline **ACCENTS WOODTONES**<sup>1</sup>



- Refer to your local C.H.I. Dealer for exact color, woodtones, and woodtype match.
   Overlay face boards are always white for a 2-tone design.
   Overlay face boards are always black for a 2-tone design.

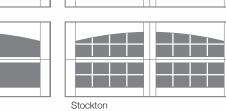


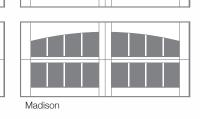


**Double Arched Tops** 



Plain





#### **DECORATIVE HARDWARE**



Spade



Wrought Iron





Barcelona 1









Steel Overlay Carriage shown in white with optional arched stockton window design and glue chip glass.

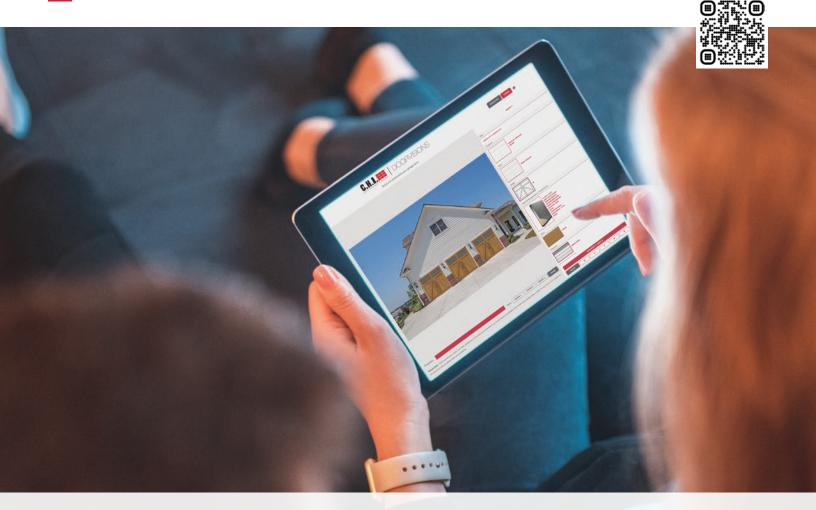
# THE WARRANTY\* YOU CAN TRUST



C.H.I. Overhead Doors manufactures products that are exceptional in quality and craftsmanship, and built to stand the test of time. Our Limited Lifetime Warranty\* covers all the essential elements of your door, offering peace of mind and keeping your door in motion.

Learn more at chiohd.com/support/warranty







# DOORVISIONS Bring your vision to life.

C.H.I. DEALERS

# A BETTER BUYING EXPERIENCE

All C.H.I. doors, replacement parts, and accessories are sold only through our network of C.H.I. dealers: dedicated professionals who install and service our doors with the same quality and workmanship we use to manufacture them.

chiohd.com | 1485 Sunrise Drive | Arthur, IL 61911 | USA

Your Local Garage Door Professional